



How to make book:

Print all pages on card stock and laminate.


Cut all pages along center line EXCEPT last page that says "The End"

Cut out small square matching pieces, add soft Velcro to back.


Add hard Velcro to squares on back page next to "The End".

Add hard Velcro on each page of book next to icon picture.


Punch holes on left and use a binder ring to complete the book.



Words of the Week WOW!



I like winter!





He does not!





She likes winter!





Do you?



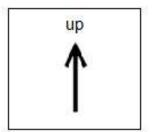


Open the door.



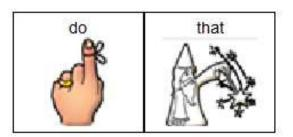


Look up!





Do that!





Give a gift.






Family time!






Be merry.

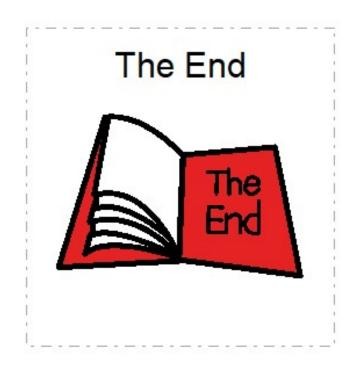




Family love.







-00	100 <u>0</u>
1	 1